DOWNTOWN REBIRTH:

How the Originial Heart of New Amsterdam is Once Again the Most Sought After Area of NYC

Moderator: Carl Weisbrod

Panelists: Dennis Friedrich

Bill Rudin

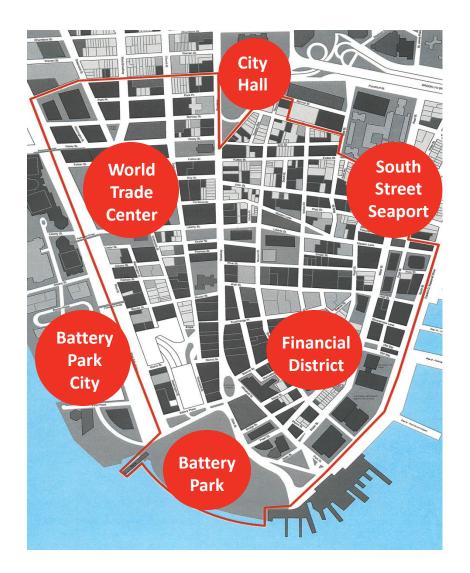
Larry A. Silverstein

Mary Ann Tighe











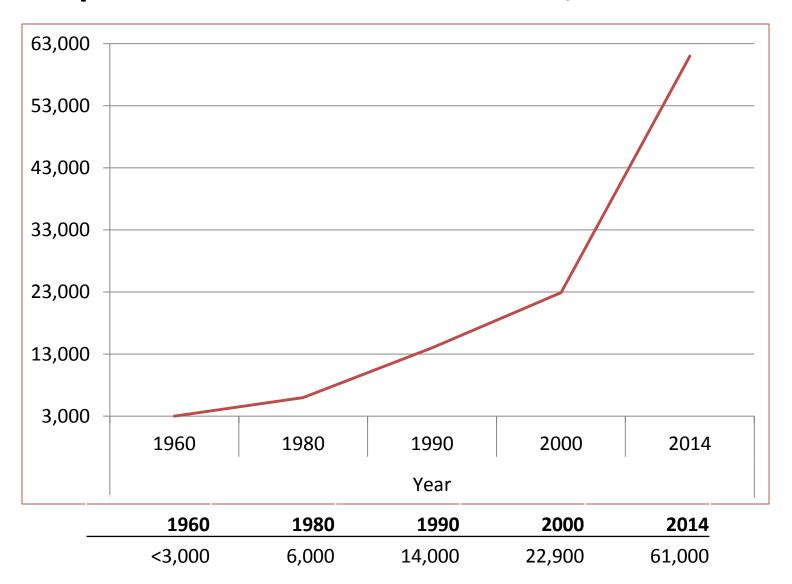
1958

- 400,000 workers
- Fewer than 1,000 residents
- Major industries include: Financial services, professional services, shipping and distribution

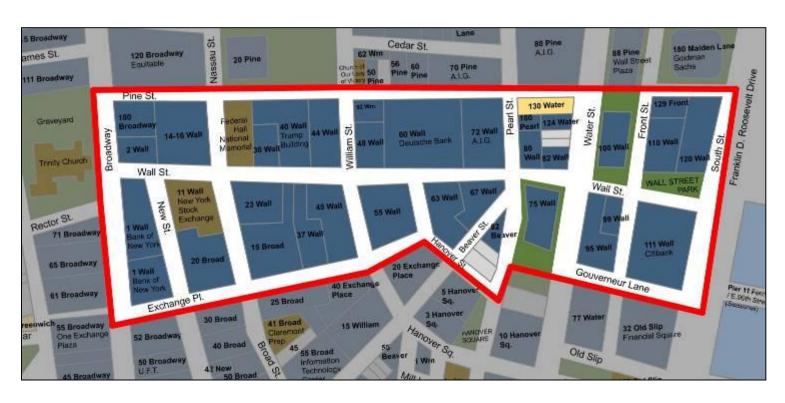
2013

- 312,000 workers
- 60,000 residents
- Major industries include: Financial services, professional services, creative services and non-profits

Population of Lower Manhattan, 1960-2014



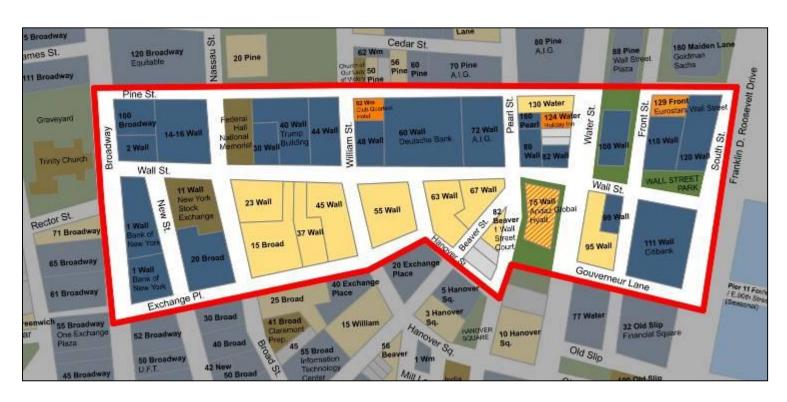
Wall Street 1995



- 14.1 million sq ft of office space
- 121 residential units
- Limited retail
- 0 hotel rooms



Wall Street 2010



- 10.4 million sq ft of office space
- 3,059 residential units
- 654 new hotel rooms

- Expanded retail
- New museum





































CONDÉ NAST













OmnicomGroup






































Marina Complex




Pavilion Entrance














225 Liberty Entrance / South End Avenue







































"BUILDING OF THE YEAR!"

- CURBED

"BREATHTAKING"

- New York Daily News



"REMARKABLE"

- Architectural Record

"THE BEST ARCHITECTURE OF 2013."

- Chicago Tribune



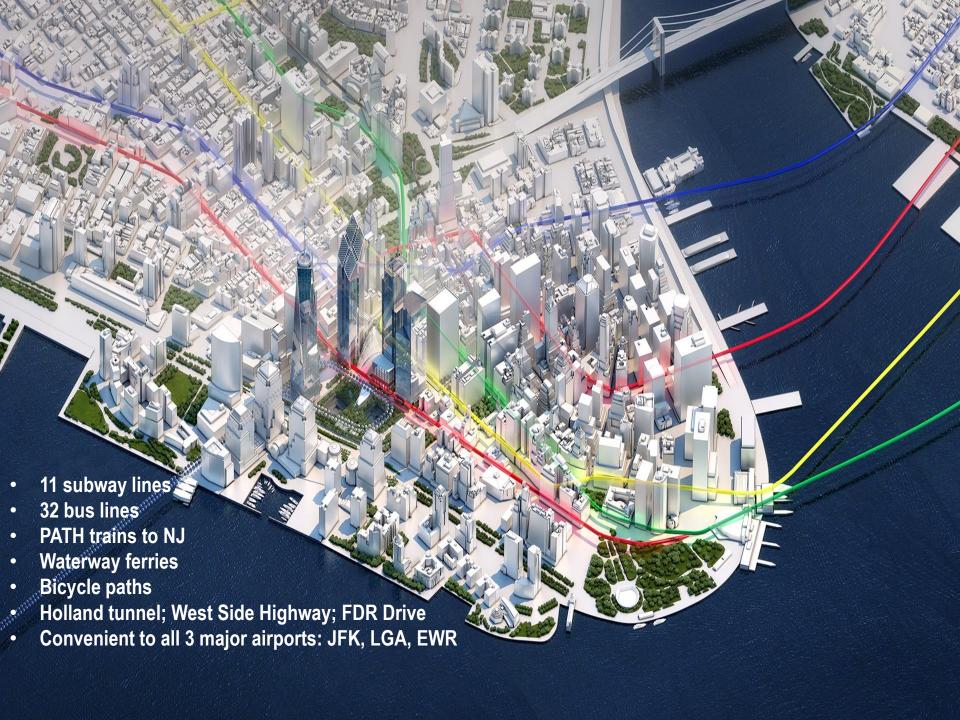














THE NEW DOWNTOWN

- Population tripled since 2001
- Top-rated public schools (PS 234, Stuyvesant)
- Top-rated restaurants (Nobu, North End Grill, Locanda Verde, Bouley, Cipriani, Blue Smoke)
- Tripled the number of hotel rooms (7,000 keys by 2015): W Hotel, Andaz (Hyatt), Ritz Carlton, Conrad (Hilton), Four Seasons
- Sought-after residential neighborhoods of Tribeca and Battery Park City (highest sales values in NYC – average over \$2,000/sf)
- 1.5 million sf of new destination retail (Brookfield, WTC, Seaport)









